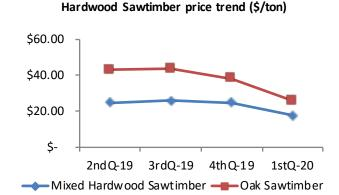
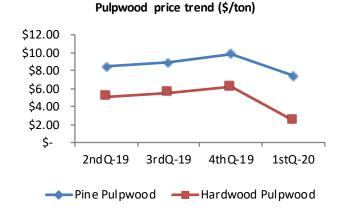
NC STATE
UNIVERSITYCollege of
Natural ResourcesNorth Carolina Standing Timber
Price Report

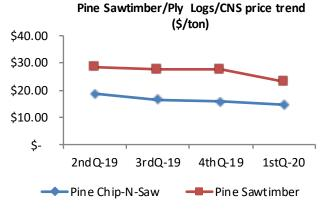
This price report provides state-wide average prices for standing timber (stumpage) for pine, oak, and mixed hardwood sawtimber, pine chip-n-saw, and pine and hardwood pulpwood. This information is made possible through an agreement with Timber Mart-South (www.timbermart-south.com). Timber prices may vary greatly depending on many factors to include: location, species, products, access and distance to mill. These values may not reflect the stumpage values for a particular stand of trees or with in a specific region of the state. It is recommended that you seek professional assistance in accessing the value of your standing timber. For more information on selling timber visit https://forestry.ces.ncsu.edu/.

Average stumpage prices*(\$/ton) 1st Quarter 2020					
Product	Previous				
	Price		quarter		Percent change
Pine pulpwood	\$	7.44	\$	9.84	-24.4%
Pine chip-N-saw	\$	14.65	\$	15.89	-7.8%
Pine sawtimber	\$	23.12	\$	27.62	-16.3%
Hardwood pulpwood	\$	2.43	\$	6.21	-60.9%
Mixed hardwood sawtimber	\$	17.88	\$	24.88	-28.1%
Oak sawtimber	\$	25.99	\$	38.37	-32.3%
0	uarterly stur	nnade nr	ice ti	rend	

Quarterly stumpage price trend







Conversion Factors Pine

Sawtimber (tons/1000 bd. Ft.) 7.5 Chip-n-saw (tons/1000 bd. ft.) 7.5 pulpwood/chip-n-saw (tons/st. cord) 2.68

Hardwood

Sawtimber (tons/1000 bd. Ft.) 8.75 pulpwood/chip-n-saw (tons/st. cord) 2.9