

# North Carolina Standing Timber Price Report

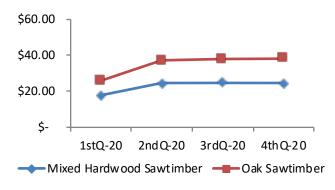
This price report provides state-wide average prices for standing timber (stumpage) for pine, oak, and mixed hardwood sawtimber, pine chip-n-saw, and pine and hardwood pulpwood. This information is made possible through an agreement with Timber Mart-South (www.timbermart-south.com). Timber prices may vary greatly depending on many factors to include: location, species, products, access and distance to mill. These values may not reflect the stumpage values for a particular stand of trees or with in a specific region of the state. It is recommended that you seek professional assistance in accessing the value of your standing timber. For more information on selling timber visit https://forestry.ces.ncsu.edu/.

## Average stumpage prices\*(\$/ton) 4th Quarter 2020

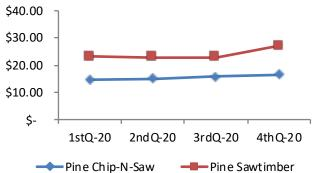
Product	Previous				
	Price		quarter		Percent change
Pine pulpwood	\$	10.11	\$	9.63	4.9%
Pine chip-N-saw	\$	16.43	\$	15.73	4.4%
Pine sawtimber	\$	27.13	\$	22.76	19.2%
Hardwood pulpwood	\$	5.47	\$	6.01	-8.9%
Mixed hardwood sawtimber	\$	24.63	\$	24.72	-0.4%
Oak sawtimber	\$	38.22	\$	37.79	1.2%

### Quarterly stumpage price trend

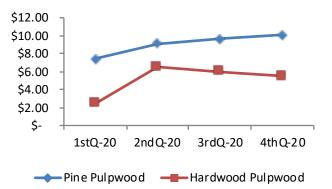
#### Hardwood Sawtimber price trend (\$/ton)



#### Pine Sawtimber/CNS price trend (\$/ton)



#### Pulpwood price trend (\$/ton)



## **Conversion Factors**

#### Pine

Sawtimber (tons/1000 bd. Ft.) 7.5 Chip-n-saw (tons/1000 bd. ft.) 7.5 pulpwood/chip-n-saw (tons/st. cord) 2.68

#### Hardwood

Sawtimber (tons/1000 bd. Ft.) 8.75 pulpwood/chip-n-saw (tons/st. cord) 2.9