

# North Carolina Standing Timber Price Report

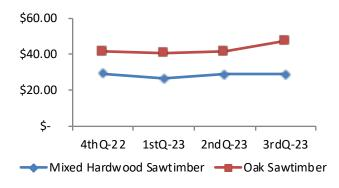
This price report provides state-wide average prices for standing timber (stumpage) for pine, oak, and mixed hardwood sawtimber, pine chip-n-saw, and pine and hardwood pulpwood. This information is made possible through an agreement with Timber Mart-South (www.timbermart-south.com). Timber prices may vary greatly depending on many factors to include: location, species, products, access and distance to mill. These values may not reflect the stumpage values for a particular stand of trees or with in a specific region of the state. It is recommended that you seek professional assistance in accessing the value of your standing timber. For more information on selling timber visit https://forestry.ces.ncsu.edu/.

### Average stumpage prices\*(\$/ton) 3rd Quarter 2023

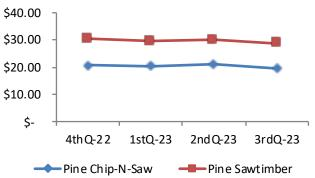
Product	Previous				
	Price		quarter		Percent change
Pine pulpwood	\$	7.15	\$	7.57	-5.6%
Pine chip-N-saw	\$	19.50	\$	21.10	-7.6%
Pine sawtimber	\$	28.67	\$	30.02	-4.5%
Hardwood pulpwood	\$	4.27	\$	4.49	-4.8%
Mixed hardwood sawtimber	\$	29.07	\$	28.77	1.1%
Oak sawtimber	\$	47.57	\$	41.44	14.8%

#### Quarterly stumpage price trend

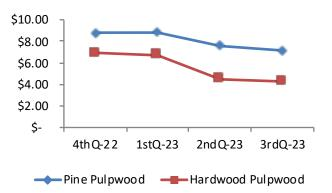
#### Hardwood Sawtimber price trend (\$/ton)



#### Pine Sawtimber/CNS price trend (\$/ton)



#### Pulpwood price trend (\$/ton)



## Log Rule and Weight Equivalent Pine

Sawtimber (tons/1000 bd. ft. Scribner) 7.0 Chip-n-saw (tons/1000 bd. ft. Scribner) 8.0 pulpwood/chip-n-saw (tons/st. cord) 2.68

#### Hardwood

Sawtimber (tons/1000 bd. ft. Doyle) 9.0 pulpwood/chip-n-saw (tons/st. cord) 2.9